COUNTY OF AUGUSTA, VIRGINIA 2020-2021 BUDGET

G.L. "BUTCH" WELLS, BEVERLEY MANOR
GERALD W. GARBER, MIDDLE RIVER
JEFFREY A. SLAVEN, NORTH RIVER
PAMELA L. CARTER, PASTURES
MICHAEL L. SHULL, RIVERHEADS
STEVE MORELLI, SOUTH RIVER
SCOTT SEATON, WAYNE



COUNTY OF AUGUSTA BUDGET HEARING AND TAX RATES FOR FISCAL YEAR ENDING JUNE 30, 2020 AND JUNE 30, 2021

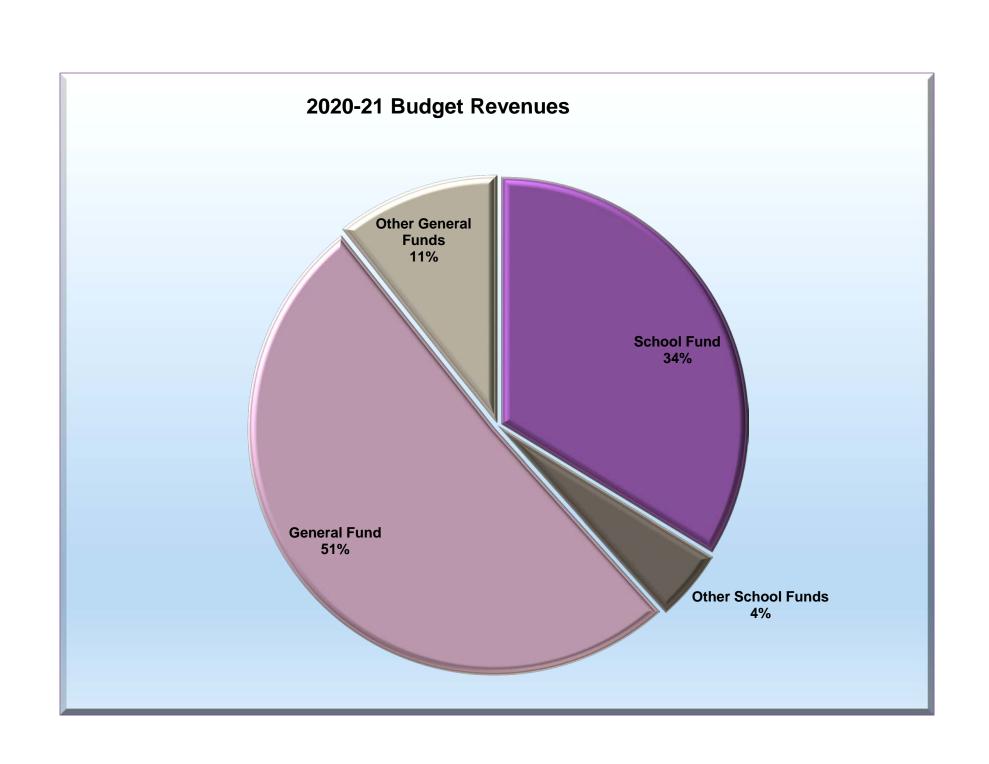
The Board of Supervisors will hold public hearings for the budget at their regular meeting on April 22, 2020, at 7 pm at the Government Center. In light of the statewide stay at home order, the Board invites the public to participate remotely. Citizens who wish to speak are asked to sign-up ahead of time at www.co.augusta.va.us or call 540-245-5600 to sign up to speak or to make a comment. The budget document is available at www.co.augusta.va.us.

| FUNDING SOURCES: | REVISED 2019-2020 | | | | PROPOSED 2020-2021 |
|--|---|----------|-----------------|-----------|--|
| General Property Taxes Other Local Revenues State Revenues | \$ 68,428,200 24,348,496 29,393,875 | | | \$ | 68,238,500 22,763,649 29,933,486 |
| Federal Revenues Sales Tax (state/local) | 3,309,402 18,638,006 | | | | 1,080,822 19,115,000 |
| State School Revenues Federal School Revenues Non-Revenue Receipts | 48,719,185 10,480,194 846,186 | | | | 50,105,042 10,094,630 846,186 |
| Total Revenues | \$ 204,163,544 | | | \$ | 202,177,315 |
| Transfers From Other Funds Fund Balances and Reserves | \$ 67,717,794 49,013,827 | | | \$ | 63,915,294 42,316,460 |
| Total Sources | \$ 320,895,165 | | | <u>\$</u> | 308,409,069 |
| FUNDING USES: General Government Administration | \$ 4,939,257 | | | \$ | 4,957,761 |
| Judicial Administration Public Safety Public Works | 2,463,711 25,492,480 4,561,785 | | | | 2,675,124 25,044,305 4,634,556 |
| Health & Public Assistance Recreation & Library | 20,268,573 2,633,859 | | | | 20,421,062 2,897,124 |
| Community Development Non-Departmental & Contingencies | 2,534,978 1,654,609 | | | | 2,293,133 1,328,250 |
| Education-Operating Funds Education-Capital Improvements | 120,637,945 2,050,061 | | | | 123,313,948 1,503,488 |
| Debt County Capital Improvements | 8,538,143 15,085,510 | | | _ | 7,956,961 7,353,040 |
| Total Expenditures Transfers to Other Funds | \$ 210,860,911 \$ 67,717,794 | | | <u>\$</u> | 204,378,752 63,915,294 |
| Fund Balances and Reserves Total Uses | 42,316,460 \$ 320,895,165 | | | | 40,115,023 308,409,069 |
| Tax rates: Real Estate | | ¢ | Current 0.63 | ¢ | Proposed 0.63 |
| Personal Property-auto and motorcycle | | \$ \$ | 2.50 | \$ \$ | 2.50 |
| Personal Property-business, large trucks and trai & tools Personal Property-campers, boats, boat trailers, l | | \$ | 2.00 | \$ | 2.00 |
| airplanes, trailers | noise hallers, | \$ | 2.50 | \$ | 2.50 |

Timothy K. Fitzgerald, Clerk Board of Supervisors

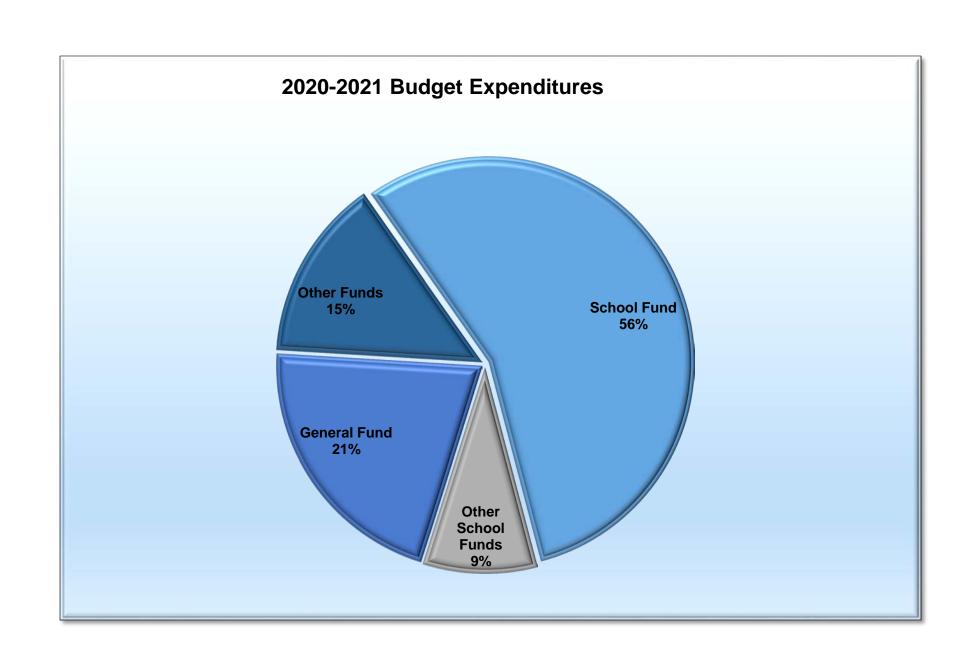
2020-21 BUDGET REVENUES

| | BUDGET | INCREASE | |
|---------------------------------|--------------------|---------------------|----------------|
| FUND AND SOURCES | 2019-20 REVISED | 2020-21 PROPOSED | OR DECREASE |
| SCHOOLS: | | | |
| 41- SCHOOL OPERATING FUND | 66,552,145 | 68,145,164 | 1,593,019 |
| 43- SCHOOL CAFETERIA FUND | 4,509,472 | 4,448,750 | (60,722) |
| 44- SCHOOL CAP. IMP. FUND | 1,297,534 | 27,207 | (1,270,327) |
| 47- SCHOOL HEAD START FUND | 3,572,525 | 3,110,565 | (461,960) |
| 48- GOVERNOR'S SCHOOL FUND | 1,691,818 | 1,797,776 | 105,958 |
| TOTAL SCHOOL SOURCES | 77,623,494 | 77,529,462 | (94,032) |
| GENERAL GOVERNMENT: | | | |
| 11- GENERAL OPERATING FUND | 102,761,273 | 103,036,660 | 275,387 |
| 12- FIRE REVOLVING LOAN FUND | 344,547 | 308,600 | (35,947) |
| 13- ASSET FORFEITURE FUND | 21,600 | 12,300 | (9,300) |
| 14- ECONOMIC DEVELOPMENT FUND | 820,000 | 470,000 | (350,000) |
| 15- REVENUE RECOVERY FUND | 1,630,700 | 1,660,900 | 30,200 |
| 23- VIRGINIA PUBLIC ASSISTANCE | 12,340,938 | 12,381,807 | 40,869 |
| 24- COMPREHENSIVE SERVICES FUND | 3,683,000 | 3,683,000 | 0 |
| 45- DEBT FUND | 38,600 | 38,600 | 0 |
| 70- COUNTY CAP. IMP. FUND | 4,899,392 | 3,055,986 | (1,843,406) |
| TOTAL GENERAL GOVERNMENT | 126,540,050 | 124,647,853 | (1,892,197) |
| TOTAL SOURCES | 204,163,544 | 202,177,315 | (1,986,229) |
| TRANSFERS FROM OTHER FUNDS | 67,717,794 | 63,915,294 | (3,802,500) |
| FUND BALANCES & RESERVES | 49,013,827 | 42,316,460 | (6,697,367) |
| GRAND TOTAL-ALL FUNDS | 320,895,165 | 308,409,069 | (12,486,096) |



2020-21 BUDGET EXPENDITURES

| | | BUDGET | INCREASE | |
|-----|---------------------------------|--------------------|--------------------|----------------|
| | FUND AND USES | 2019-20 REVISED | 2020-21 ADOPTED | OR DECREASE |
| | SCHOOLS: | | | |
| 41- | SCHOOL OPERATING FUND | 110,749,908 | 113,689,497 | 2,939,589 |
| 43- | SCHOOL CAFETERIA FUND | 4,623,694 | 4,716,110 | 92,416 |
| 44- | SCHOOL CAP. IMP. FUND | 2,050,061 | 1,503,488 | (546,573) |
| 45- | DEBT FUND | 7,806,707 | 7,227,418 | (579,289) |
| 47- | SCHOOL HEAD START FUND | 3,572,525 | 3,110,565 | (461,960) |
| 48- | GOVERNOR'S SCHOOL FUND | 1,691,818 | 1,797,776 | 105,958 |
| | TOTAL SCHOOL USES | 130,494,713 | 132,044,854 | 1,550,141 |
| | GENERAL GOVERNMENT: | | | |
| 11- | GENERAL OPERATING FUND | 43,096,893 | 43,070,269 | (26,624) |
| 12- | FIRE REVOLVING LOAN FUND | 605,000 | 605,000 | 0 |
| 13- | ASSET FORFEITURE FUND | 49,100 | 48,000 | (1,100) |
| 14- | ECONOMIC DEVELOPMENT FUND | 820,000 | 470,000 | (350,000) |
| 15- | REVENUE RECOVERY FUND | 644,323 | 592,255 | (52,068) |
| 23- | VIRGINIA PUBLIC ASSISTANCE FUND | 13,583,936 | 13,715,791 | 131,855 |
| 24- | COMPREHENSIVE SERVICES FUND | 5,750,000 | 5,750,000 | 0 |
| 45- | DEBT FUND | 731,436 | 729,543 | (1,893) |
| 70- | COUNTY CAP. IMP. FUND | 15,085,510 | 7,353,040 | (7,732,470) |
| | TOTAL GENERAL GOVERNMENT | 80,366,198 | 72,333,898 | (8,032,300) |
| | TOTAL USES | 210,860,911 | 204,378,752 | (6,482,159) |
| | TRANSFERS TO OTHER FUNDS | 67,717,794 | 63,915,294 | (3,802,500) |
| | FUND BALANCES & RESERVES | 42,316,460 | 40,115,023 | (2,201,437) |
| | GRAND-TOTAL ALL FUNDS | 320,895,165 | 308,409,069 | (12,486,096) |



COUNTY OF AUGUSTA

ADVERTISED REVISED BUDGET

<u>2019-2020</u>

| FUND | BALANCE 7/1/2019 | REVENUE | TRANSFERS IN | TOTAL AVAILABLE | EXPENDITURES | TRANSFERS OUT | BALANCE 6/30/2020 |
|------------------------------|---------------------|-------------|-----------------|--------------------|--------------|------------------|----------------------|
| GENERAL OPERATING FUND | 10,927,444 | 102,761,273 | 1,221,377 | 114,910,094 | 43,096,893 | 65,313,201 | 6,500,000 |
| FIRE REVOLVING LOAN FUND | 3,006,588 | 344,547 | - | 3,351,135 | 605,000 | - | 2,746,135 |
| ASSET FORFEITURE FUND | 74,812 | 21,600 | - | 96,412 | 49,100 | - | 47,312 |
| ECONOMIC DEVELOPMENT FUND | - | 820,000 | - | 820,000 | 820,000 | - | - |
| REVENUE RECOVERY FUND | 920,839 | 1,630,700 | 160,000 | 2,711,539 | 644,323 | 1,146,377 | 920,839 |
| VIRGINIA PUBLIC ASSISTANCE | 6,458 | 12,340,938 | 1,242,998 | 13,590,394 | 13,583,936 | - | 6,458 |
| CSA | - | 3,683,000 | 2,067,000 | 5,750,000 | 5,750,000 | - | - |
| SCHOOL OPERATING FUND-GROWTH | 3,000 | 66,552,145 | 44,197,758 | 110,752,903 | 110,749,908 | - | 2,995 |
| SCHOOL CAFETERIA FUND | 2,254,352 | 4,509,472 | - | 6,763,824 | 4,623,694 | - | 2,140,130 |
| SCHOOL CAPITAL IMPROVEMENT | 215,312 | 1,297,534 | 1,080,000 | 2,592,846 | 2,050,061 | - | 542,785 |
| DEBT FUND | - | 38,600 | 8,499,543 | 8,538,143 | 8,538,143 | - | - |
| HEAD START FUND | 14,616 | 3,572,525 | - | 3,587,141 | 3,572,525 | - | 14,616 |
| GOVERNOR'S SCHOOL FUND | 459,504 | 1,691,818 | - | 2,151,322 | 1,691,818 | - | 459,504 |
| COUNTY CAPITAL IMPROVEMENT | 31,130,903 | 4,899,392 | 9,249,118 | 45,279,413 | 15,085,510 | 1,258,216 | 28,935,687 |
| TOTALS | 49,013,827 | 204,163,544 | 67,717,794 | 320,895,165 | 210,860,911 | 67,717,794 | 42,316,460 |

42,316,460

COUNTY OF AUGUSTA

ADVERTISED BUDGET


2020-2021

| FUND | BALANCE 7/1/2020 | REVENUE | TRANSFERS IN | TOTAL AVAILABLE | EXPENDITURES | TRANSFERS OUT | BALANCE 6/30/2021 |
|------------------------------|---------------------|-------------|-----------------|--------------------|--------------|------------------|----------------------|
| GENERAL OPERATING FUND | 6,500,000 | 103,036,660 | 1,377,562 | 110,914,222 | 43,070,269 | 61,343,953 | 6,500,000 |
| FIRE REVOLVING LOAN FUND | 2,746,135 | 308,600 | - | 3,054,735 | 605,000 | - | 2,449,735 |
| ASSET FORFEITURE FUND | 47,312 | 12,300 | - | 59,612 | 48,000 | - | 11,612 |
| ECONOMIC DEVELOPMENT FUND | - | 470,000 | - | 470,000 | 470,000 | - | - |
| REVENUE RECOVERY FUND | 920,839 | 1,660,900 | 160,000 | 2,741,739 | 592,255 | 1,228,645 | 920,839 |
| VIRGINIA PUBLIC ASSISTANCE | 6,458 | 12,381,807 | 1,333,984 | 13,722,249 | 13,715,791 | - | 6,458 |
| CSA | - | 3,683,000 | 2,067,000 | 5,750,000 | 5,750,000 | - | - |
| SCHOOL OPERATING FUND-GROWTH | 2,995 | 68,145,164 | 45,544,333 | 113,692,492 | 113,689,497 | - | 2,995 |
| SCHOOL CAFETERIA FUND | 2,140,130 | 4,448,750 | - | 6,588,880 | 4,716,110 | - | 1,872,770 |
| SCHOOL CAPITAL IMPROVEMENT | 542,785 | 27,207 | 1,080,000 | 1,649,992 | 1,503,488 | - | 146,504 |
| DEBT FUND | - | 38,600 | 7,918,361 | 7,956,961 | 7,956,961 | - | - |
| HEAD START FUND | 14,616 | 3,110,565 | - | 3,125,181 | 3,110,565 | - | 14,616 |
| GOVERNOR'S SCHOOL FUND | 459,504 | 1,797,776 | - | 2,257,280 | 1,797,776 | - | 459,504 |
| COUNTY CAPITAL IMPROVEMENT | 28,935,687 | 3,055,986 | 4,434,054 | 36,425,727 | 7,353,040 | 1,342,696 | 27,729,991 |
| TOTALS | 42,316,460 | 202,177,315 | 63,915,294 | 308,409,069 | 204,378,752 | 63,915,294 | 40,115,023 |

40,115,023

Typical Augusta County Household Typical Assessed Value

\$195,995 \$1,234.77 Real Estate Taxes (At advertised tax rate of 63 cents)



AUGUSTA COUNTY, VIRGINIA

ASSESSED VALUATION OF TAXABLE PROPERTY

ESTIMATES FOR THE YEAR ENDING JUNE 30, 2021

| Real Estate (Net of Land Use Value) | .\$7,613,021,173 |
|---|------------------|
| Mobile Homes | \$31,747,180 |
| Personal Property | \$628,852,956 |
| Personal Property – Business Personal Property(Large trucks and trailers) | . \$128,382,510 |
| Machinery & Tools | . \$233,760,070 |
| Public Service Corporations Real Estate | \$452,604,820 |
| TOTAL ESTIMATED ASSESSED VALUATIONS | \$9,088,368,709 |

TAX RATES SOURCE

| Fiscal Period | Real Estate | Personal Property | Public Service Corp. | Machinery & Tools |
|---------------------|-------------|---|--|-------------------|
| 77-78 to 80-81 | 0.50 | 3.10 | 3.10 Per. Prop. 0.50 Real Estate | 3.10 |
| 81-82 | 0.45 | 3.10 | 3.10 Per. Prop. 0.45 Real Estate | 3.10 |
| 82-83 | 0.48 | 3.10 | 3.10 Per. Prop. 0.48 Real Estate | 3.10 |
| 83-84 | 0.55 | 3.10 | 3.10 Per. Prop. 0.55 Real Estate | 3.10 |
| 84-85 | 0.60 | 3.10 | 3.10 Per. Prop. 0.60 Real Estate | 3.10 |
| 85-86 to 94-95 | 0.58 | 3.10 | 3.10 Per. Prop.0.58 Real Estate | 3.10 |
| 95-96 to 07-08* | 0.58 | 1.90 | 1.90 Per. Prop. 0.58 Real Estate | 1.90 |
| 08-09 | 0.58 | 2.25 Vehicles 1.90 Other Per. Prop. | 1.90 Per. Prop. 0.58 Real Estate | 1.90 |
| 09-10 to 11-12 | 0.48 | 2.25 Vehicles 1.90 Other Per. Prop. | 1.90 Per. Prop. 0.48 Real Estate | 1.90 |
| 12-13 | 0.48 | 2.50 Vehicles 1.90 Other Per. Prop. | 1.90 Per. Prop. 0.48 Real Estate | 1.90 |
| 13-14 | 0.51 | 2.50 Vehicles 1.90 Other Per. Prop. | 1.90 Per. Prop. 0.51 Real Estate | 1.90 |
| 14-15 | 0.56 | 2.50 Vehicles 1.90 Other Per. Prop. | 1.90 Per. Prop. 0.56 Real Estate | 1.90 |
| 15-16 to 16-18 | 0.58 | 2.50 Personal Property 2.00 Business Personal Property, Large Trucks, Trailers | 2.00 Per. Prop. 0.58 Real Estate | 2.00 |
| 18-20 | 0.63 | 2.50 Personal Property 2.00 Business Personal Property, Large Trucks, Trailers | 2.00 Per. Prop. 0.63 Real Estate | 2.00 |
| 20-21 Advertised | 0.63 | 2.50 Personal Property 2.00 Business Personal Property, Large Trucks, Trailers | 2.00 Per. Prop. 0.63 Real Estate | 2.00 |

^{*} Personal Property Assessed at 100% Versus 40% in 1995-96